

# RM12-200LFP

ELECTRICAL PERFORMANCE		
Nominal Voltage	12.8 V	
Nominal Capacity	200 Ah	
Capacity @ 15.6A	300 min	
Energy	2560 Wh	
<b>Resistance</b> ≤20 mΩ @ 50% SOC		
Self Discharge	<3% / Month	
Cells	Prismatic Cell 100Ah	

CHARGE PERFORMANCE		
Recommended Charge Current	20 A	
Max Charge Current	50 A	
Recommended Charge Voltage	14.6 V	
Charge Cut-Off Voltage	<15.2 V (0.5 ~ 1.5 s)	
Reconnect Voltage	>14.4 V	
Balancing Voltage	<14 V	
Maximum Batteries in Series	4	
Maximum Batteries in Parallel	4	

DISCHARGE PERFORMANCE		
Continuous Discharge Current	50 A	
Maximum continuous Discharge Current	150 A	
Peak Discharge Cut-Off Current	450 A (5 ~15 ms)	
Recommended Low Voltage Disconnect	10 V	
Discharge Cut-Off Voltage	8.4 V (50 ~ 150 ms)	
Reconnect Voltage	10 V	
Short Circuit Protection	200 ~ 600 µs	

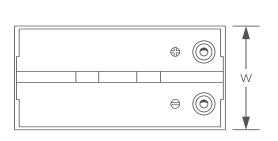
COMPLIANCE	
Certifications	CE UN38.3 UL1642 & IEC62133
Shipping Classification	UN 3480, CLASS 9



MECHANICAL PERFORMANCE		
Dimension (L x W x H)	522 x 240 x 218 mm	
Approx. Weight	23.5 kg	
Terminal Type	M8	
Terminal Torque	80 ~ 100 in-lbs (9 ~ 11 N-m)	
Bluetooth Test Window	Yes	
Case Material	ABS	
Enclosure Protection	IP65	

TEMPERATURE PERFORMANCE		
Discharge Temperature	-4 ~ 140 °F (-20 ~ 60 °C)	
Charge Temperature	32 ~ 113 °F (0 ~ 45 °C)	
Storage Temperature	23 ~ 95 °F (-5 ~ 35 °C)	
High Temperature Cut-Off	149 °F (65 °C)	
<b>Reconnect Temperature</b> 118 °F (48 °C)		

# **OUTLINE DIMENSION**



			<b>A</b>
			HT
-	W	-	

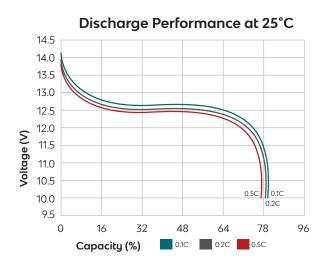


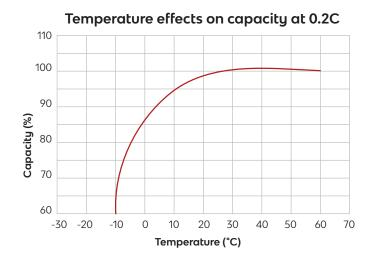
L mm(")	W mm(")	H mm(")	HT mm(")
522 (20.55)	240 (9.45)	218 (8.58)	



# RM12-200LFP

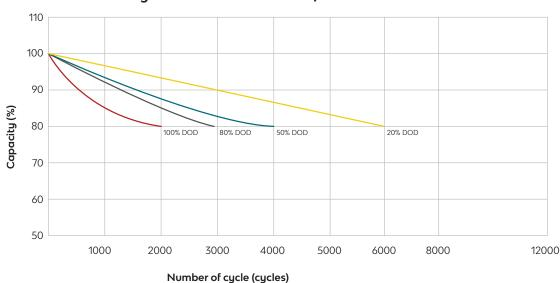
# **PERFORMANCE CHARACTERISTICS**





#### Charge and Discharge at 25°C, 0.2C 15.0 14.5 14.0 13.5 13.0 12.5 12.0 Voltage (V) 11.5 11.0 105 10.0 0 32 48 78 96 16 64 Capacity (%)







# RM12-200LFP

### **FEATURES & BENEFITS**



### High cycle life

> 3000 cycles @80% DoD



#### Longer service life

Low maintenance batteries with stable chemistry. Easily monitor state of charge (SoC) of smart models



### **Built in circuit protection**

Battery Management Systems (BMS) are incorporated against abuse



### **Better storage**

Up to 6 months thanks to its extremely low self discharge (LSD) rate and no risk of sulphation



# Quickly recharge

Save time and increase productivity with less down time thanks to superior charge/discharge efficiency



#### Extreme heat tolerance

Suitable for use in a wider range of applications where ambient temperature is unusually high: up to +60°C



#### Lightweight

Lithium batteries provide more Wh/Kg while also being up to 1/3 the weight of its SLA equivalent

# **FEATURES & BENEFITS**

Lithium Iron Phosphate can be used in most applications that use Lead Acid, GEL or AGM type batteries.
Suitable applications include:

- Caravan
- Marine
- · Golf Car
- Buggies
- · Solar Storage
- · Remote Monitoring
- Switching applications and more

### **CAUTIONS**

- · Do NOT short circuit, crush or disassemble.
- · Do NOT heat or incinerate.
- Do NOT immerse in any liquid.
- Store at 50% capacity. Recharge every 3 months.
   The storage area should be clean, cool, dry and ventilated.

Performance may vary depending on application. All specifications are subject to change without prior notice to the user. This data is for evaluation purposes only.

No guarantee is intended or implied by this data. For clarification and updated information, please contact us.



